

Clare Rusbridge BVMS PhD DipECVN MRCVS
European and RCVS and European Specialist In Veterinary Neurology
Stone Lion Veterinary Centre
41 High Street,
Wimbledon,
London, SW19 5AU

Tel: +44 (0)208 946 4228 E-mail: neuro.vet@btinternet.com

Date - 27/11/2008

To whom it may concern:

This is to confirm that on the above date the magnetic resonance images (MRI) obtained on 4th August 2008 from the Blenheim cavalier King Charles spaniel detailed below were reviewed

Little Colani's Balae Registration number VDH-ICC 05/4661

DOB: 13th July 2005

Sex: female

Microchip: 276098100-794149

Owner: S Haas

These images reveal:

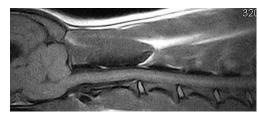
Chiari-like malformation of the caudal skull YES

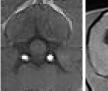
Syringomyelia in the cervical spinal cord NO

Central canal dilatation NO

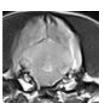
Ventricular dilatation Marked

Mucoid material in both tympanic bullae









Using the informal CKCS CM/SM classification the grade of **A** would be attributed to this individual.

Clare Rusbridge BVMS PhD DipECVN MRCVS RCVS and European Specialist In Veterinary Neurology

