

Clare Rusbridge BVMS DipECVN MRCVS
European and RCVS and European Specialist In Veterinary Neurology
Stone Lion Veterinary Centre
41 High Street,
Wimbledon,
London, SW19 5AU

Tel: +44 (0)208 946 4228 E-mail: neuro.vet@btinternet.com

Date: 24/04/2009

To whom it may concern:

This is to confirm that on the above date the magnetic resonance images (MRI) of **Celina Colani v.d. Montangards** (Celina)— **VDH-ICC 07/5320** obtained on **4**th **March 2009** were reviewed

Black and Tan CKCS, female, DOB 23rd November 2005, microchip 528140000209024 Owner – S Haas

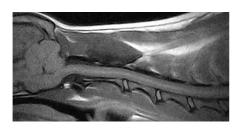
These images reveal:

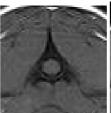
Chiari malformation of the caudal skull YES

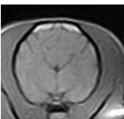
Dilatation of the central canal / syringomyelia NO

Ventricular dilatation NO

NO Mucoid material in tympanic bullae







Using the informal Rusbridge classification the grade of A would be attributed to this individual.

Clare Rusbridge BVMS DipECVN MRCVS RCVS and European Specialist In Veterinary Neurology